Distance Sensor

U2GT004



- Digital and analog output
- External teach-in
- FDA compliant and Ecolab certified
- Hygienic design makes it easy to clean
- IO-Link 1.1
- Stainless steel housing for harsh environments

These ultrasonic sensors evaluate the sound reflected from the object. They can detect almost any object and are especially well suited for monitoring fill levels of liquids and bulk goods and for detecting transparent objects regardless of the material, state, color or transparency. The measured value can be read out via IO-Link, and the sensor can be optimally adapted to the application. The stainless steel housing in hygienic design enables use in demanding environments such as washdown and hygienic areas. The sensor can be used both in reflex mode operation, and as an ultrasonic through-beam sensor.

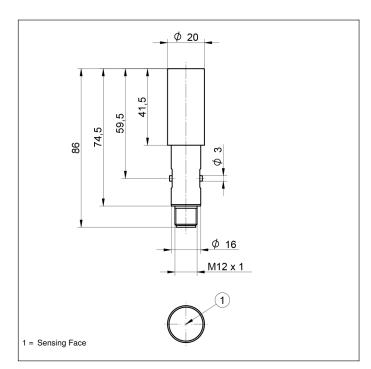
Ultrasonio Data	
Ultrasonic Data	150 1000
Working range, reflex sensor	1501300 mm
Working range, through-beam sensor	1502600 mm
Setting Range	1501300 mm
Reproducibility maximum	8 mm
Linearity Deviation	8 mm
Resolution	1 mm
Ultrasonic Frequency	205 kHz
Opening Angle	< 13 °
Service Life (T = +25 °C)	100000 h
Switching Hysteresis	2 % *
Electrical Data	
Supply Voltage	1830 V DC
Current Consumption (Ub = 24 V)	< 35 mA
Switching frequency, reflex sensor	10 Hz
Switching frequency, through-beam sensor	10 Hz
Response time, reflex sensor	50 ms
Response time, through-beam sensor	50 ms
Temperature Drift	< 10 %
Temperature Range	-3060 °C
Number of Switching Outputs	1
Switching Output Voltage Drop	< 2,5 V
Switching Output/Switching Current	100 mA
Analog Output	420 mA
Short Circuit Protection	yes
Reverse Polarity Protection	yes
Overload Protection	yes
Reverse Polarity and Overload Protection	yes
Interface	IO-Link V1.1 Smart Sensor Profile
Data Storage	no
Protection Class	III
Mechanical Data	
Setting Method	IO-Link
Setting Method	Teach-In
Housing Material	Stainless steel, V4A (1.4404 / 316L)
Sensing face	Stainless steel, V4A
Degree of Protection	IP68/IP69K
Connection	M12 × 1; 4/5-pin
Ecolab	yes
Safety-relevant Data	
MTTFd (EN ISO 13849-1)	1192,59 a
Error Output	
Analog Output	Ă
IO-Link	Ă
	210
Connection Diagram No.	2 35
Suitable Connection Equipment No.	
Suitable Mounting Technology No.	140

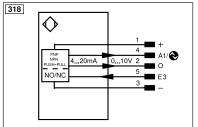
* Referring to the switching distance, at least 2 mm.

Complementary Products

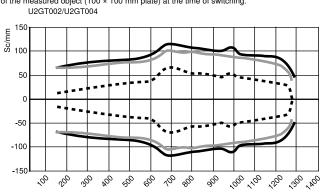
IO-Link Master Software





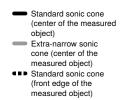


Characteristic response curve



Characteristic curves show the position of the center or the front edge of the measured object (100 \times 100 mm plate) at the time of switching. U2GT002/U2GT004

Ob = Object Sc = Sonic cone width



Ob/mm

